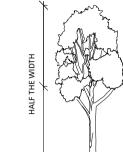
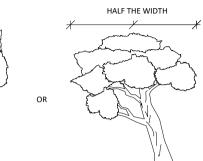
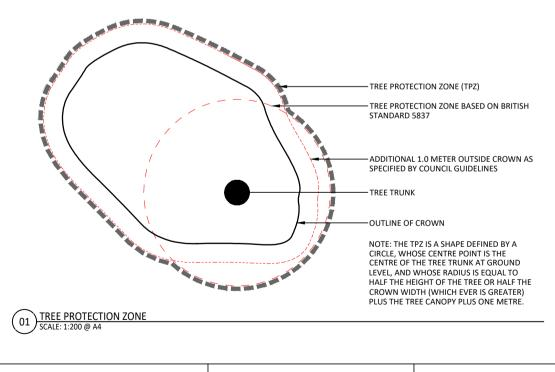


CANOPY CALCULATION = VERTICAL OUTLINE OF CROWN PLUS 1.0 METER.





RADIUS CALCULATION = HALF THE HEIGHT OR HALF THE WIDTH (WHICH EVER IS GREATER).



QUICK SPECIFICATION

APPLICATION OR	ALL TREES BEING RETAINED WITHIN, OR IN CLOSE PROXIMITY TO
TYPICAL LOCATION:	A CONSTRUCTION OR DEVELOPMENT SITE. AS DIRECTED BY THE
	COUNCIL REPRESENTATIVE.
PRODUCT:	NOT APPLICABLE
SUPPLIER:	NOT APPLICABLE
MATERIAL AND	NOT APPLICABLE
FINISH:	
FIXING / FOOTING:	NOT APPLICABLE
ADDITIONAL OPTIONS:	NOT APPLICABLE
AUSTRALIAN	AS 4970 PROTECTION OF TREES ON DEVELOPMENT SITES
STANDARDS:	
STANDARD DRAWING	SDL.1.02 - TPZ FENCE AND SIGN
CROSS REFERENCES:	

DWG NO.

SDL.1.01

Drawn HK Checked AC, AN Approved JG Date JUNE 2023



STANDARD DETAIL LANDSCAPE CONSTRUCTION DETAIL

## TREE PROTECTION ZONE (TPZ) DETAIL

REVISION\_A